

MIDWEST

Electrical Testing and Maintenance Co., Inc. 5141 North 35th St., Milwaukee, WI 53209 414.931.0992 / 414.461.8485 Fax

1060 Breezewood Lane, Suite #4 Neenah, WI 54956 920.727.1600 / 920.727.1620 Fax

www.swgr.com



Thermographic Survey

Sample Company

Mr. John Smith

111 Main St.

Anywhere, USA

Thermographer: Ben Franklin

Date: Any Date

ARC FLASH HAZARD ANALYSIS

Engineering Services • Engineering Analysis • Labeling & Training ARC FLASH PROTECTIVE CLOTHING (PC) & PERSONAL PROTECTIVE EQUIPMENT (PPE) Bags, Coats, Coveralls, Faceshields, Hoods, Jackets, Leggings, Over Pants, Pants, Shirts, Vests, Gloves Buy On-Line! www.swgr.com



MIDWEST

Electrical Testing and Maintenance Co., Inc. 5141 North 35th St., Milwaukee, WI 53209 414.931.0992 / 414.461.8485 Fax

1060 Breezewood Lane, Suite #4 Neenah, WI 54956 920.727.1600 / 920.727.1620 Fax www.swgr.com



Sample Company Mr. John Smith Anywhere, USA

Any Date

Attn: Re: Annual Infrared Scan

Sir:

MIDWEST has completed the **Infrared Scan** of your electrical power distribution system. This report comprises the following documents.

- 1.0 Report Cover Letter
- **2.0 Table of Thermograms** listing the problems found.
- **3.0 Infrared Report Page** for each problem found. Each Infrared Report Page has the following:
 - 3.1 Infrared Image of the problem
 - 3.2 Real Life Picture of the problem
 - 3.3 Data Table with equipment temperature, temperature of the problem area, and the difference in temperature, referred to as "Delta T."
 - 3.4 Evaluation of the problem
 - 3.5 Recommendations to correct the problem
 - 3.6 "Repair Priority" indicating the estimated urgency of repair
- **4.0 Record of Repairs** sheet to conveniently document the repairs
- **5.0 Routing List** of all the equipment scanned

If you have any questions, MIDWEST would be happy to discuss them with you. MIDWEST thanks you for your business and looks forward to continuing to serve your electrical power needs.

Respectfully,

Ben Franklin

Infrared Division MIDWEST

Attachment

Circuit Breakers - Transformers - Switchgear - Substations - Relays - Cables - Oil Testing
ENGINEERING - SAFETY TRAINING - HUGE INVENTORY
24 HR. EMERGENCY SERVICE

TABLE OF THERMOGRAMS

This table lists all images taken along with repair priorities.

No.	Priority	Location	Equipment
1	Critical	Outdoor Substation	2500kVA Transformer
2	Critical	Electrical Room #2	Switch #2
3	Urgent	Main Electrical Room	Switch #1

MIDWEST ELECTRICAL TESTING

WWW.SWGR.COM

Milwaukee Division

5141 North 35th Street Milwaukee, WI 53209 414.931.0992 / Fax 414.461.8485

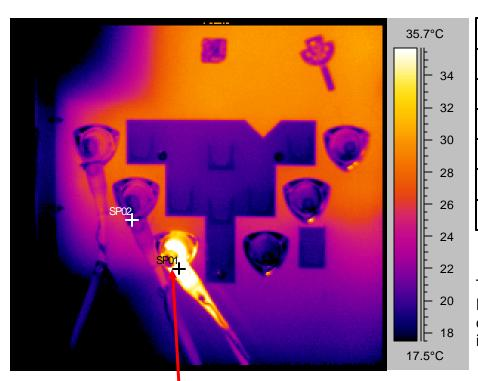
Fox Valley Division

Sample Company

Location

Outdoor Substation

2500kVA Transformer



Problem #	1	
Repair Priority	Critical	
Hot Spot	43.0°C	
Ref. Temp	19.0°C	
Delta T	24.0	
Time	Any Time	
Date	Any Day	
Evaluation		

The connection is overheating by **24°C**. High Voltage elbow terminator may have a defective "cable-to-terminator" connection inside the elbow terminator.



Recommendations

Replace the deficient High Voltage elbow terminator. Based on our experience, the best solution is to replace the elbow terminator.

Repair Priority

Critical Repair Priority - Repair as soon as possible.

MIDWEST ELECTRICAL TESTING

WWW.SWGR.COM

Milwaukee Division

5141 North 35th Street Milwaukee, WI 53209 414.931.0992 / Fax 414.461.8485

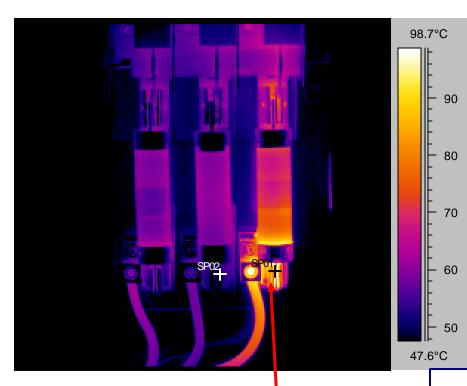
Fox Valley Division

Sample Company

Location

Electrical Room #2

Switch #2



Problem #	2	
Repair Priority	Critical	
Hot Spot	104.3°C	
Ref. Temp	47.4°C	
Delta T	57.0	
Time	Any Time	
Date	Any Day	

Evaluation

The lower C phase fuse clip and wire connection are hot. A dirty or loose connection is suspected.



Recommendations

Clean the fuse contact surfaces and fuse clip, reassemble. Check fuse clip for proper tension. Disconnect the wire. Clean the wire and lug. Inspect for signs of burning or pitting. Reassemble. Make sure the lug is properly torqued.

Repair Priority

Critical Repair Priority - Repair as soon as possible.

MIDWEST ELECTRICAL TESTING

WWW.SWGR.COM

Milwaukee Division

5141 North 35th Street Milwaukee, WI 53209 414.931.0992 / Fax 414.461.8485

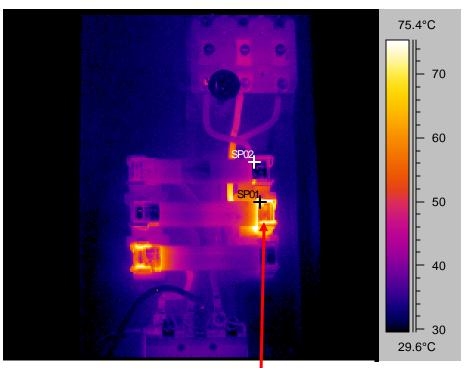
Fox Valley Division

Sample Company

Location

Main Electrical Room

Switch #1



Problem #	3
Repair Priority	Urgent
Hot Spot	79.4°C
Ref. Temp	36.0°C
Delta T	43.4
Time	Any Time
Date	Any Day

Evaluation

The lower left and center right fuse clips are hot. Loose wire connections or poor fuse clip tension is suspected.



Recommendations

Remove all the fuses, clean the fuse contact areas and fuse clip contact areas, reassemble. Check fuse clips for proper tension. Replace if necessary. Clean the wire to lug connection. Check all the lugs for proper torque.

Repair Priority

Urgent Repair Priority - Repair at earliest opportunity.

MIDWEST ELECTRICAL TESTING

WWW.SWGR.COM

Milwaukee Division

5141 North 35th Street Milwaukee, WI 53209 414.931.0992 / Fax 414.461.8485

Fox Valley Division

RECORD OF REPAIRS

This page lists all images taken and has areas for you to document repairs.

No.	Location	Equipment	Action Taken	Ву	On
1	Outdoor Substation	2500kVA Transformer	-	-	-
2	Electrical Room #2	Switch #2	-	-	-
3	Main Electrical Room	Switch #1	-	-	-

MIDWEST ELECTRICAL TESTING

WWW.SWGR.COM

Milwaukee Division

5141 North 35th Street Milwaukee, WI 53209 414.931.0992 / Fax 414.461.8485 **Fox Valley Division**

MIDWEST ELECTRICAL TESTING & MAINTENANCE CO. THERMOGRAPHIC INSPECTION REPORTÃ

Customer: Sample Company Date: Any Date Project No.: 10001

Owner/User: Sample User

Address: 111 Main St. Anywhere, USA Assistant: John Smith

NO.	LOCATION	EQUIPMENT DESCRIPTION	STATUS
		I	
1.	Main Electrical Room	Switch #1	Hot Spot
2.	Below Mezzanine Steps	East Wall Air Handler Disconnect	No Problems
3.	EXT-16 Mezzanine	Control Cabinets	No Problems
4.	EXT-16 Mezzanine	Substation S-1A, Breakers Only	No Problems
5.	EXT-16 Mezzanine	мсс	No Problems
6.	EXT-16 Mezzanine	Transformers	No Problems
7.	Under Mezzanine (EXT-16)	B1-MDP1-RP1	No Problems
8.	Office Mezzanine Above QA Lab	Panel B1-MDP1-RP1-LP1	No Problems
9.	EXT-16 Carriage	Power Panel	No Problems
10.	Office Mezzanine Above QA Lab	B1-MDP1-RP1-LP1A	No Problems
11.	East Wall	South Air Handler Disconnect	Not Running
12.	East Wall Outside Chiller Room	QO Panel FU-B1-B01-3	No Problems
13.	Chiller Room Next to Garage Door	Panel IL 1401	No Problems
14.	Chiller Room	480 Panel	No Problems
15.	Chiller Room	Chiller Control Panel	No Problems
16.	Chiller Room	Air Compressor 1	No Problems
17.	Chiller Room (Mezzanine)	Air Dryer 1, Bus Disconnect Only	No Problems
18.	Chiller Room	Chiller 1	No Problems
19.	Chiller Room	Chiller 2	Not Running

Thermographer: Ben Franklin Page 1 of 2

MIDWEST ELECTRICAL TESTING & MAINTENANCE CO. THERMOGRAPHIC INSPECTION REPORTA

Customer: Sample Company Date: Any Date Project No.: 10001

Owner/User: Sample User

Address: 111 Main St. Anywhere, USA Assistant: John Smith

NO.	LOCATION	EQUIPMENT DESCRIPTION	STATUS
20.	Warehouse	Bus Duct (South) + (East) Walls	No Problems
21.	PRS.31	Control Room	No Problems
22.	PRS.31	Unwind Control Panel	No Problems
23.	PRS.31	Rewind Control Panel	No Problems
24.	PRS.31	Rewind Control Panel	No Problems
25.	PRS.31	Unwind Control Panel	No Problems
26.	PRS.31	Control Room	No Problems
27.	Outdoor Substation	2500KVA Transformer	Hot Spot
28.	INK Room (Mezzanine)	Box Drive	No Problems
29.	INK Room (Mezzanine)	Solvent System Control Panel (B-CSF SOLV PNL)	No Problems
30.	INK Room (Mezzanine)	PRI Control Panel (2) B-P Wash	No Problems
31.	INK Room (Mezzanine)	B-PRI Panel	No Problems
32.	INK Room (Mezzanine)	INK Room Exhaust Fan Control Panel B-SR Fan	No Problems
33.	Southwest Corner of Warehouse	INK Room Lighting Panel BI-MDP1-BD1-PP1-PP1	No Problems
34.	Southwest Corner of Warehouse	480V Panel BI-MDP1-BD1-PP1-RP1	No Problems
35.	Electrical Room #2	Switch #2	Hot Spot
36.	Compactor Room	Trim System Control Panel	No Problems

Thermographer: Ben Franklin Page 2 of 2